

FRAME AND GENERAL PURPOSE FIXINGS

PRODUCTION PROGRAMME - METAL ANCHORS

KRW

Hammer-in expanding metal anchor Ø6



AT-15-9018/2012



Description

Anchor designed for fixing of suspended ceiling systems in concrete

Technical data

Type of installation push-through installation Substrate concrete, solid clay brick

Sleeve material/protective coating

Blue zinc

Features and advantages of the product



Steel anchor

High resistance to fire, class A1 fire rating (fireproof)

For cracked concrete

Highly recommended for suspended ceiling fixings in reinforced concrete.

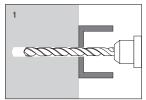
Hammer-in installation diameter of 6 mm

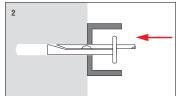
Used as a substitute for standard 'rapid installation' plugs, where steel anchors are required.

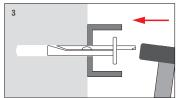


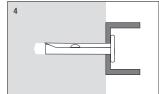












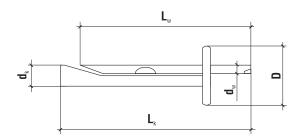
FRAME AND GENERAL PURPOSE FIXINGS PRODUCTION PROGRAMME - METAL ANCHORS



TECHNICAL DATA



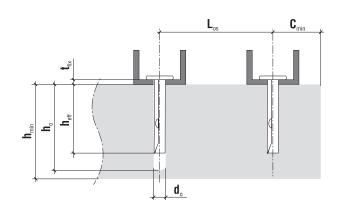
Product marking



	Code	Collar diameter D [mm]	d _w x L _w [mm]	d _w x L _w [mm]	Max. fixture thickness t _{fix} [mm]	Pcs 🗂
ø 6	KRW-06035	15	6.0 x 32.5	5,7 x 43	5	100
	KRW-06065	15	6.0 x 62.5	5,7 x 68	30	100

TECHNICAL DATA

Parameter	Unit	KRW	
Anchor diameter	d _k [mm]	6	
Hole diameter	d _o [mm]	6	
Effective anchorage depth	h _{eff} [mm]	28	
Depth of drill hole	h _o [mm]	35	
Sleeve material	Х	Zinc plated steel	
Approval	Х	AT-15-9018/2012	



DESIGN PULL-OUT RESISTANCE [kN]

Substrate	KRW	
Concrete C20/25	2.56	
Cracked concrete	1.19	
Solid clay brick	1.00	

SUBSTRATE, MINIMUM THICKNESS, DISTANCE

Substrate	Min. member thickness h _{min} [mm]	Min. edge distance c _{min} [mm]	Min. spacing L _{os} [mm]
Concrete C20/25	60	30	60
Solid clay brick	60	30	60